



Electric (6) design fireplaces

Preface

Nothing has greater appeal than the dancing flames, crackling

dealers or our website: kalfire.com/e-one.

E-one

Zero emissions



Endless Possibilities





You can now enjoy a sustainable and environmentally friendly fire. The Kalfire E-one is fully electric, does not use any fossil fuels and emits zero emissions. In addition, the Kalfire E-one has a low energy consumption.


This sustainable trend continues right through to the smallest details such as the sustainable packaging and efficient design and assembly process. With the Kalfire E-one you are not simply choosing an efficient fireplace, but above all, a sustainable, durable and environmentally friendly fire.

The Kalfire E-one stands for freedom. It literally "stands" free, without the need for any flue or gas connections, and without any environmental or building constraints. A world of possibilities emerges as the Kalfire E-one can be installed in every type of interior, for example, in a home, restaurant, hotel or office building.

Create your own fire

A seamless integration of the surround and fire lends to the minimalistic design of the Kalfire E-one. A wide range of materials can be used to create any desired design. The choice of materials, and design possibilities to work with are endless. Even the fire experience can be personalised by choosing between the Single or Dual HD Flame Technology (single or double flame projection) and a flat or design bottom plate, with its modern elegant lining.





Kalfire E-one 100F with Dual HD Flame technology and design bottom plate.

Ultra realistic fire

Atmos Heating

The specially developed Atmos Heating element provides a pleasant atmospheric warmth, contributing to the ultra-realistic fire experience. Available as an option for the Kalfire E-one 100F.

Flame Type

Choose your favourite flame type: dynamic wood fire, gas fire with bright, light flame colour or gas fire with warm, dark flame colour.

Fire Intensity

Adjust the brightness of the Kalfire E-one flames to the ambient light of the room.

Adjustable Flame Height

The flame height is adjustable from positions 1 to 5 (if indicated on the screen in the fireplace). The 6th position is the Flame Shuffle mode. In Flame Shuffle mode, dynamic flames are created at the touch of a button.

Atmos Lighting

Atmos Lighting projects true shadow effects on the wood-effect ceramic logs, enhancing the ultra-realistic fire experience. The intensity is adjustable from positions 1 to 5. The 6th position is the Atmos Lighting Shuffle mode. The Atmos Lighting Shuffle mode creates a dynamic flicker effect within the interior.

Hybride LED E

The Hybrid LED E ember bed simulates a real glowing bed of a fire. The intensity is adjustable from positions 1 to 5. The 6th position is the Hybrid LED E Shuffle mode which creates a dynamic glowing effect at the bottom of the logs.

Kalfire Sound

H/

 \bigotimes

 (\mathbf{b})

<u>}</u>

In the Anti-Reflect stand-by function, the interior of the fireplace is attractively illuminated. Even without the fire alight, you can still have a beautiful view of the logs and interior.



Choose between the full-bodied crackling sound of pine wood or the calmer and relaxing sound of beech wood. The sound of burning wood in combination with lifelike sparks enable a true sensory experience. The volume of Kalfire Sound can be adjusted between positions 0 and 5.

Anti-Reflect Function

EXPERIENCE





Kalfire E-one 100F FR



Built-in model

The Kalfire E-one 100F and 130-series are the built-in models from the Kalfire E-one series. Thanks to the clean lines and compact dimensions, these models are ideally suited for installation into bespoke furniture such as a feature wall in a living room, restaurant or hotel.

The generous glass surfaces ensure an optimal view of the fire and the realistic ceramic wood-effect logs. With the adjustable atmospherically lit interior of the Kalfire E-one, the fireplace becomes an eye-catching focal point in every interior, even when the fireplace is switched off. The built-in model has the additional option of being equipped with the Atmos Heating element.

Glass sizes (cm) (width x height x width side glass)

Kalfire E-one 100F	100/37	 130/43 130/43 = = = = Kalfire E-one 130F
Kalfire E-one 130C		131/43/34
Kalfire E-one 130S		132/43/34



PRODUCT RANGE




Kalfire E-one 130CL

Kalfire E-one 130F



PRODUCT RANGE



Kalfire E-one 130S

Kalfire E-one 130F



PRODUCT RANGE



Kalfire E-one 100F FR



Freestanding model

The freestanding model, the Kalfire E-one 100F *FR* has an all-round clean and sleek steel casing on the outside and therefore fits effortlessly into any type of interior, from modern to classical, and from rural to urban. The Kalfire E-one 100F *FR* is easy to install and move, which makes it possible to continue to enjoy the fireplace even after re-decorating, renovating or even moving to a new place.

Just as the built-in model, there are two choices for the interior of the Kalfire E-one 100F *FR*, the flat or design bottom, and the option of Single or Dual HD Flame Technology.

Glass sizes (cm) (width x height)

100/37



	Flame picture	Single HD Flame technology	Dual HD Flame technology	Bottom plate	flat	design	Heating	Atmos Heating	Control	E-one remote	Mounting trim	2 cm (deep), 4 mm (thick)	4 cm (deep), 4 mm (thick)	Glass sizes	width (mm)	height (mm)	width side glass (mm)	Energu consumption per operation mode	stand-bu modus (W)	stand-by modus, incl. anti-reflect function (W)	full operating modus*, excl. Atmos Heating (W)	full operating modus**, excl. Atmos Heating (W)	full operating modus*, incl. Atmos Heating (W)
Built-in model Kalfire E-one 100F Kalfire E-one 130F Kalfire E-one 130C Kalfire E-one 130S Freestanding model Kalfire E-one 100F FR		• • •			• • •	• • •						•	:		1000 1296 1309 1320 1000	362 372 372			14 14 14	17 : 17 : 17 :	101 101 101	56 56 56	2000 (2 kW) 2000 (2 kW) 2000 (2 kW) 2000 (2 kW) 2000 (2 kW)

* full operating mode: Dual HD Flame technology, hybrid LED E, Kalfire Sound ** full operating mode: Single HD Flame technology, hybrid LED E, Kalfire Sound

Product overview



Bottom plate: flat



Bottom plate: design





Single HD Flame technology



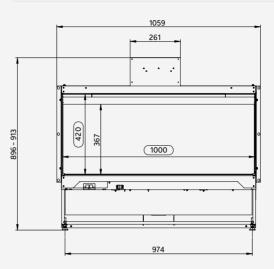


Dual HD Flame technology



Kalfire E-one 100F

Front view



Top view

Safety

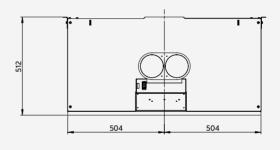
The Kalfire E-one electric fireplace is a safe choice. There is no need for a gas connection or a flue system for the fumes. Furthermore, the Kalfire E-one does not emit direct heat and is therefore safe for humans and animals, even for the littlest ones. Everyone can experience a connection through the fire, and gather freely around the fireplace.

Ease of use

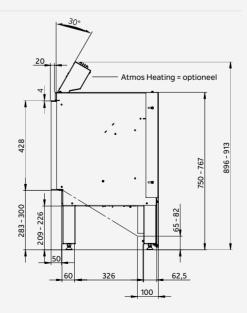
The Kalfire E-one is E-Ready. Simply plug the fireplace into the socket and set the fire alight with one simple press of a button. The Kalfire E-one is operated with the Kalfire E-one remote; a handy and ergonomic remote through which a completely personal fire experience can be created: from crackling sounds, adjustable flames, intensity of the glowing ember bed to the lighting in the interior of the Kalfire E-one. The perfect fire experience is at your fingertips.







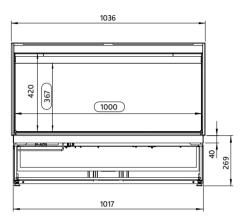
Side view



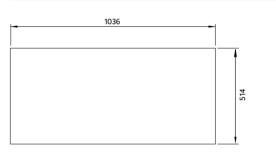


Kalfire E-one 100F FR

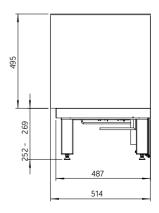
Front view



Top view



Side view



Kalfire E-one 130F

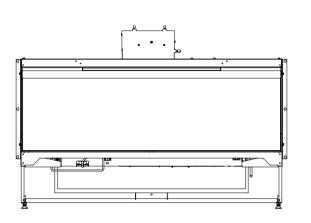
Kalfire E-one 130S

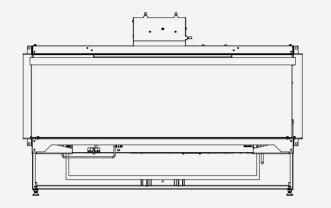
Front view

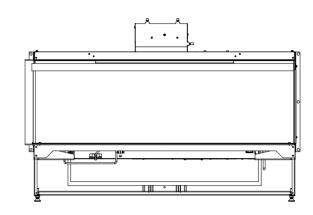
Kalfire E-one 130CL

Front view

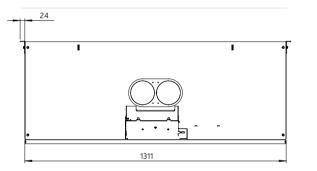




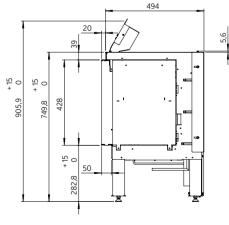


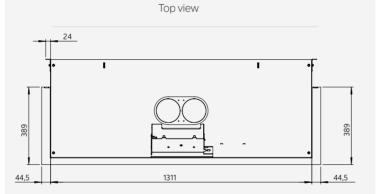


Top view

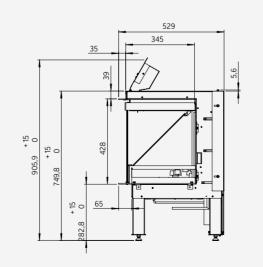


Side view

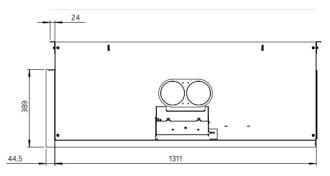




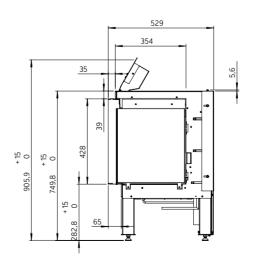
Side view



Top view

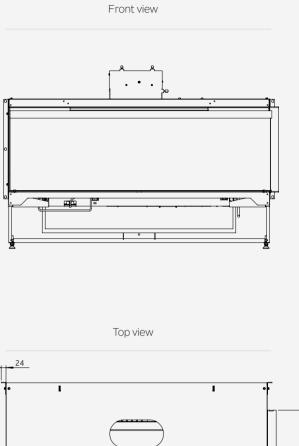


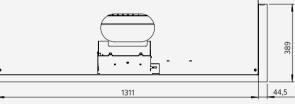




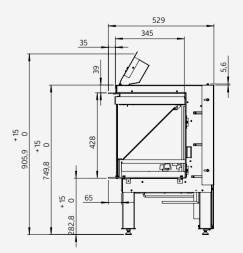
Eone

Kalfire E-one 130CR





Side view





CONNECTING PEOPLE THROUGH SUSTAINABLE FIRE.

Geloërveldweg 21 5951 DH Belfeld - NL info@kalfire.com